LEVOLOR®

Monaco[®]6 1 Inch Blind Model # MON6

Competitively positioned 1 inch horizontal aluminum window covering for commercial applications.



commercial Metal Blinds

Key Features

Valance free design Headrail: .94 inch high X 1.35 inch wide 6 gauge thick slats 21.5mm ladder spacing Limited lifetime warranty LightMaster[™] option available Integrated headrail Box brackets standard Integrated brackets available

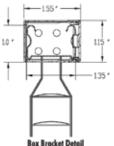
Product Overview

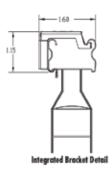
The Monaco 6® 1 Inch Blind, considered the tenant standard, represents Levolor's competitively positioned horizontal blind backed by a lifetime limited warranty. Committed to both durability and aesthetics, the Monaco 6 1 Inch blind provides the high quality of economical choice.

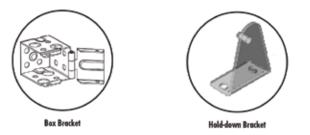
The durable and slim headrail, made of roll-formed painted steel, oers the choice of an integrated headrail or an add on valance.

The 6 gauge thick slats are made of 5000 series magnesium aluminum alloy. This material provides overall strength and resiliency, assuring a quality look for the life of the blind. The Monaco 6 Inch blind's 21.5mm ladder spacing ensures tight closure and optimum light control.









HunterDouglas 🛟 Architectural

800.727.8953 | HDarchitectural.com

Product Speciÿcations

For more detailed speciÿcations please reference Monaco®6 1 Inch Blind Product Guide Speciÿcations.

Products

A. Monaco®6 1 Inch Blind manufactured by LEVOLOR (model #MON6) B. Lifetime Limited Warranty C. Materials:

Headrail shall be of .02 inch thick painted steel, .94 inch high x 1.35 inch wide. All hardware shall be enclosed in the metal headrail.

Tilter mechanism shall be a sealed housing with lubricated worm and gear mechanism to prevent wear.

Tilt Wand shall be transparent with a round fluted cross section approximately 3/10 inch in diameter with 6 grooves for non-slip grip.

Cord Lock shall have steel shields with brass rollers and shall be crashproof.

Drums and Cradles shall be provided for each ladder. Drums and cradles shall be of engineering polymer.

Installation Brackets/Box Brackets shall be a one piece .035 inch thick painted steel with a hinged safety locking front cover to permit removal of headrail without lateral movement.

Ladders (slat supports): Distance between slats shall not exceed 21.5mm.

☐ **Slats** shall be of 5000 series magnesium aluminum alloy. Slats shall be nominally 1 inch wide and the thickness of the slat shall be 6 gauge.

Bottomrail shall be of .023 inch thick painted steel.

Options shall include:

- a. Cord Cleat
- **b.** End Mount Adapter
- c. Extension Brackets
- d. Hidden Brackets
- e. Hold-Down Brackets
- f. Integrated Bracket
- **g.** LightMaster™
- (model # MARK1P)
- h. 2 Slat Framed Vogue® Valance