
FR Skyline® Gliding Window Panels



FR Skyline® Gliding Window Panels traverse horizontally across the window on a slim track. This innovative system features a smooth, reliable mechanism and a selection of sophisticated shading fabrics.

KEY FEATURES

- Patented dual-channel, single track covers widths up to 384" and drops as tall as 168", standard and motorized units available
- Most fabrics are GREENGUARD Gold certified for low-emitting products
- Fabrics meet all requirements of NFPA 701 small scale flammability testing for commercial applications
- Color-coordinated hardware

- Multiple designer top treatment options available
- Interlocking bottom-weight increases panel stability and eliminates tangling
- Lifetime Guarantee



(0% Openness) Flocke











Loutre

(5% Openness) Exotic Hues








Patagonian Chamorro Glacier Coconut

(10% Openness) Bamboo



(10% Openness) New Orleans






Riverboat White

Magnolia

Wrought Iron

(14% Openness) Sheerweave 3000







White

Sand

Chocolate

Hardware Colors

White Tiara





Nickel

Desert Gold

Gold

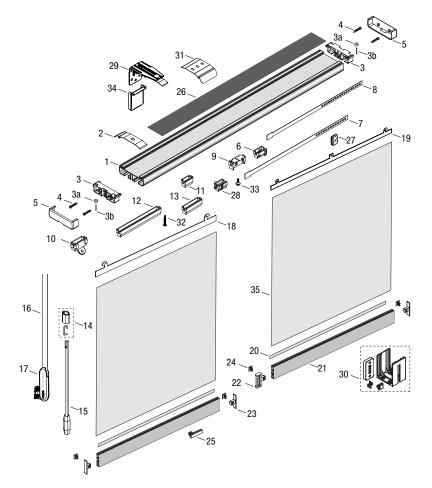
Desert Tan

Bronze

Black



FR Skyline® Gliding Window Panels



STANDARD COMPONENTS:

- . Headrail (2½" X ¾")
- 2. Mounting Clip
- 3. End Cap
- a. Cord Wheel
- b. Axle
- 4. End Cap Screw
- 5. Outside End Cap
- 6. Right Facing Carrier (white)
- 7. 17" Carrier Spacer Link
- 8. 11½" Carrier Spacer Link
- Cord Driver
- 10. Wand Driver
- 11. Small Spacer
- 12. Big Spacer
- 13. Medium Spacer
- 14. Wand Sleeve
- 15. Wand Assembly16. Traverse Cord
- 17. Universal Cord Tensioner
- 18. 11½" Fabric Hanger

- 19. 17" Fabric Hanger
- 20. Bottom Weight Mounting Strip
- 21. Bottom Weight
- 22. Snap Slide End Cap
- 23. Bottom Weight End Cap
- 24. End Cap Pin
- 25. Snap Slide
- 26. Sound Deadening Material
- 27. 17" Fabric Hanger Center Support Cap
- 28. Left Facing Carrier (Grey)
- 29. 3½" L Bracket w/Clip
- 30. Room Divider Kit
- 31. Headrail Splicer Clip
- 32. Carrier Locking Screw
- 33. Cord Lock Screw
- 34. Bracket Cover
- 35. Panel Fabric

PRODUCT SPECIFICATIONS

PART 2 - PRODUCTS

2.01 ACCEPTABLE MANUFACTURER

- A. Hunter Douglas Architectural / 13915 Danielson St., Ste.100/ Poway, CA 92064 / Phone: 800-727-8953 / Fax: 800-205-9819 / Website: HDarchitectural.com or architect approved equivalent.
- B. Product substitutions must be approved by architect minimum of 30 days prior to close of bid.

2.02 PANEL TRACK SYSTEMS

- A. PRODUCT: Hunter Douglas "Skyline" FR Gliding Window Panels"
- B. MATERIALS
- 1. FABRICS: Inherently anti-static, flame retardant, fade and stain resistant fabrics providing 0% 14% openness factors. Fabric weights to range between 11.79 oz/sq.yd. 14.60 oz/sq.yd. containing fiberglass, PVC, polyester, & vinyl coatings. Finish selected by architect from manufacturer's available contract colors. Panel widths available in 11 ½" and 17".
- 2. CHANNEL: Patented anodized aluminum dual channel single track system measuring 2 ½" X ¾". Internally fit with components required for specified performance and designed for smooth, quiet, trouble-free operation.
- TRAVERSING: Stretch resistant, non-fraying, and lint-free lock knit polyester cord provides traversing capabilities for left, right, and split stack draws. Single wand or dual wand control (for split stack units) or PowerView™ Motorization available.

- BOTTOM WEIGHT: Powder coated color-coordinated aluminum interlocking bottom weight provides panel stability and alleviates panel tangling.
- C. MOUNTING HARDWARE: Manufacturer's standard L- bracket with clip (outside mounts) and clip only (inside mounts) provide required support. OB brackets are color-coordinated to hardware on shade; IB/CB brackets are not visible once shade is mounted.
- D. ADDITIONAL AVAILABLE OPTIONS: Top treatment options sleek metal valance, or box valance for room dividers, or fabric wrapped large cassette.

2.03 FABRICATION

A. Shade measurements shall be accurate to within + 1/8" or as recommended in writing by manufacturer.

2.04 FABRICS

A. FABRIC selection from the following: (0% Openness) Flocke: Blanc, Sahel, Mississippi, Chartreux, Loutre, Encre. (5% Openness) Exotic Hues: Patagonian Glacier, Chamorro Coconut, Palmira Teak. (10% Openness) Bamboo: Birch. (10% Openness) New Orleans: Riverboat White, Magnolia, Chicory, Dijon, Vanilla Belle, Wrought Iron. (14% Openness) SheerWeave 3000: White, Sand, Chocolate.

2.05 FINISHES

A. HARDWARE finish selection from the following: Bronze 064, Dusty Green 204, Gold 235, Desert Gold 907, Rich Cream 320, White Tiara 661, Desert Tan 859, Duchess Gray 651, Nickel 307, Black 048